Riverside

email: <u>info@riverside-furniture.com</u>

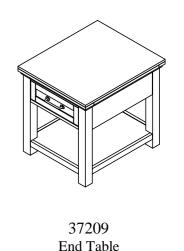
Cora Occasional Tables Assembly Instructions

Made in Viet Nam

Warning:

- Be sure to check all packing material carefully for small parts, which may have come loose inside the carton during shipment.
- To prevent possible scratches and damage, this furniture **MUST BE ASSEMBLED BY TWO PEOPLE** on a soft surface such as a blanket or carpet.

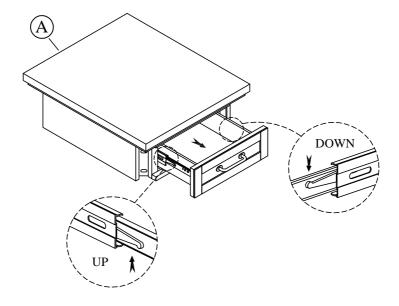
Important Use Information: We recommend using coasters, placemats and trivets when placing hot or cold containers on this item. It is also recommended to quickly cleanup any spills to minimize exposure to moisture. Doing so will prolong the life and look of the item for many years.



Components and Hardware List



STEP 1: Remove drawer

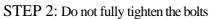


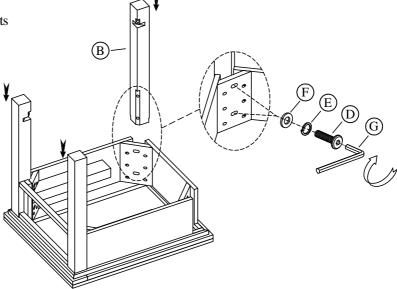
info@riverside-furniture.com

Cora Occasional Tables Assembly Instructions

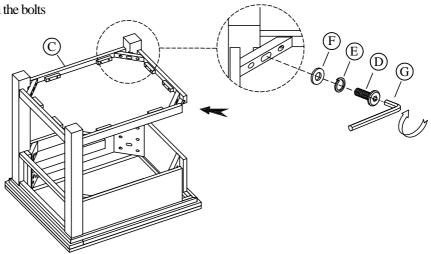
Made in Viet Nam

37209 End Table

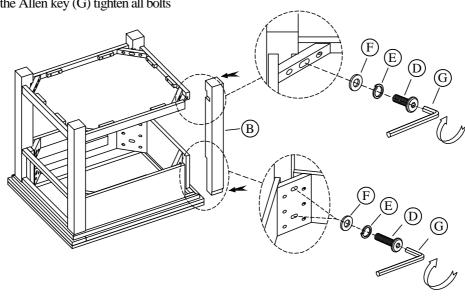




STEP 3: Do not fully tighten the bolts



STEP 4: Using the Allen key (G) tighten all bolts



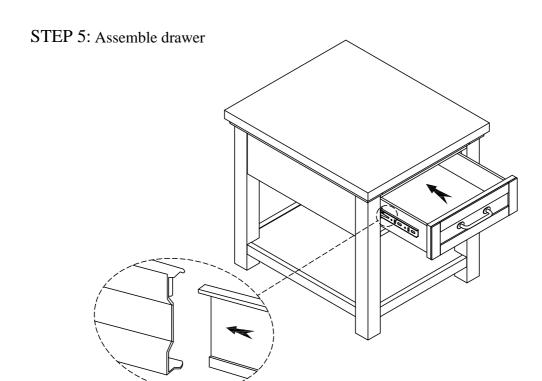




Cora Occasional Tables Assembly Instructions

Made in Viet Nam

37209 End Table



Complete

